

### Malaysia

Electrolux Home Appliances Sdn Bhd Co. No. 198801008304 (175660-T)

address: Unit T2-L7, Level 7, Tower 2, PJ 33,

No. 3, Jalan Professor Khoo Kay Kim, Seksyen 13, 46200 Petaling Jaya,

Selangor, Malaysia.

telephone: (+603) 7843 5999 fax: (+603) 7955 5511 website: electrolux.com.my

facebook: facebook.com/ElectroluxMalaysia instagram: instagram.com/electroluxmy

CONSUMER CARE CENTRE

address: Lot C6, No. 28, Jalan 15/22,

Taman Perindustrian Tiong Nam, Seksyen 15, 40200 Shah Alam, Selangor Darul Ehsan, Malaysia. 1300 88 1122 / 1800 81 9239

hotline: 1300 88 1122 / 1800 8

fax: (+603) 5524 2521

e-mail: malaysia.customercare@electrolux.com

Dealer's Stamp Version: 2021-11







## Dishwashing

Our range of quiet, fuss-free dishwashers offer superb results – sparkling dishes, ergonomic stacking and swift cycles, keeping your favourite dishware beautifully clean.

### Next -level baking with SteamBake ovens

With SteamBake, you can create bakery-style bread in your own home. The added steam allows dough to rise more effectively than conventioal heating. The steam helps to create an exquisitely soft centre, while the combination of hot air delivers deliciously glossy crusts.

# Effortless cleaning with SteamClean hood

SteamClean technology makes light work of a once tedious chore. Simply press one button and the hood injects steam to clean all the hard to reach places inside the chimney. By effortlessly removing stubborn grease and grime, the cooker hood maintains efficient air flow to provide you with a more pleasant cooking and dining experience.

# Lower your utility bills with UltimateTaste gas hobs

The blue flame burns efficiency to turn up the flavours faster, whilst also keeping your energy costs down.



# A step in the right direction

StepFlame delivers precise control to three rings of flame with stepped settings that click into place as you change the heat intensity. The pre-defined settings guarantee the same flame and heat level every single time, giving you both control and flexibility. This is perfect for a variety of techniques and dishes from delicately melting chocolate in a bain-marie, to gently simmering sauces or stir-frying rice at high temperatures.

### High power. Intense flavour.

The high-power burner provides intense heat and a steady flame exactly when you need it most. This is perfect for stir-frying when a very high temperature is needed to lock in the texture and flavour of crunchy vegetables or fried rice.

#### \*Selected models

# Extra efficient. Extra tasty.

FlameShield trivet efficiently channels intense heat to the cooking process with less heat loss.



## Hobs



#### Gas Hobs

The curved trivet profile works like cradling a candle, cupping the flame and channeling the energy directly onto the bottom of the pan. By directing heat more efficiently, our FlameShield trivet cook tops cook faster and consume less energy

#### **Induction Hobs**

The coolest way to hob cook, induction is just like cooking by magnetism - heat is only activated when there is a pan on the hob, and it's instantaneous; which means induction cooking is faster than gas, more energy efficient, and also more controllable.

#### **Ceramic Hobs**

Engineered to heat up rapidly, our ceramic hobs guarantee you precise heat selection, coupled with Electronic Touch Controls and easy-to read LED displays.

# Gas Hobs

**Features** 



# StepFlame settings deliver precise heat control.

StepFlame delivers precise heat control to help you perfect a variety of techniques and dishes.



# FlameShield improves efficiency and results.

FlameShield trivet efficiently channels intense heat to the cooking process with less heat loss.



# High power burner is ideal for stir-frying.

The high power burner is ideal for stir-frying crunchy vegetables and tasty rice or noodles.



# Flame failure cuts off gas supply for your safety.

Flame failure safety device automatically cuts off the gas supply if the flame goes out.



# Flexi cut-out for easy kitchen installation.

Easy installation into existing kitchen counter cut-outs without additional modifications.



# Pancake setting for pancake perfection.

Pancake setting delivers even heat distribution to cook pancakes perfectly every time.



# Durable, easy-to-clean tempered glass surface.

The tempered glass surface makes it easier to clean burnt-on grease and grime.





### **Blue Flame**

The blue flame burns efficiency to turn up the flavours faster, whilst also keeping your energy costs down.







# Sensor cuts off the flame to prevent burning.



A sensor embedded in the burner cap recognises when the temperature is gelting too hot and automatically shuts off the flame to prevent burnt food and fire hazards.







80cm UltimateTaste 700 built-in gas hob with 2 burners

EHG8238BC

Technical info

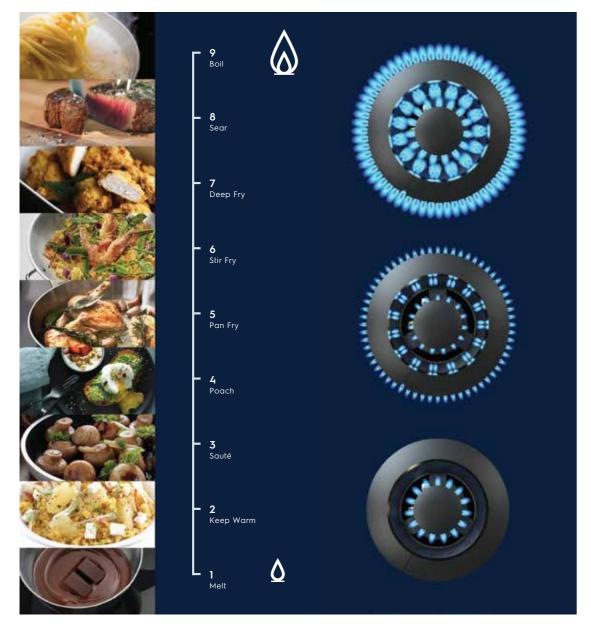
Product dimensions (mm) 800 (W) x 130 (H) x 508 (D)

Cut-out dimensions (mm) 700-745 (W) x 400-445 (D

- Step Flame: 5 Steps
- · High power burner
- · Temperature sensor
- Flame failure device
- · Cast iron pan supports
- · Tempered glass surface
- · One hand ignition
- · Blue flame burners
- · Pancake setting
- Burner Power: 5 0kW v
- · Burner Power: 5.UKW X 2
- · Heat Efficiency: 56%



# StepFlame settings deliver precise heat control.



StepFlame delivers precise control to three rings of flame with stepped settings that click into place as you change the heat intensity. The pre-defined settings guarantee the same flame and heat level every single time, giving you both control and flexibility. This is perfect for a variety of techniques and dishes from delicately melting chocolate in a bain-marie, to gently simmering sauces or stir-frying rice at high temperatures.



The FlameShield trivet reduces heat-loss to deliver more intense heat to the cooking process, for effortlessly perfecting dishes from soups to sauces to stir-fries. The curved trivet profile works like cradling a candle with your hands, cupping the flame, and channelling the energy directly onto the bottom of the pan. By directing heat more efficiently, hobs with the FlameShield trivet cook faster and consume less energy than previous models\*, helping you to achieve quick, tasty meals, whilst also lowering your energy bills over time.





#### High power. Intense flavour.

The high-power burner provides intense heat and a steady flame exactly when you need it most. This is perfect for stir-frying when a very high temperature is needed to lock in the texture and flavour of crunchy vegetables or fried rice.

#### Safety shut-off

The flame failure safety device automatically cuts off the gas supply if the flame goes out during cooking. This means you can use your appliance at the lowest power without worrying about the flame extinguishing and leaking gas.

#### Easy installation

The smaller lower box of this cooktop combined with the extended glass overhang and flexible bracket makes installation into existing counter cut-outs easy without additional modifications.

#### Sturdy and stable

Sturdy cast iron supports ensure that your pots and pans are stable while cooking.

#### **Effortless cleaning**

The flat tempered glass surface makes it easier to clean burnt-on grease and grime to speed up the cleaning process after cooking.

#### Pancakes made to perfection

Take your pancake flipping skills to the next level with our pancake setting. Delivering even heat distribution between the inner and outer flame so you can experience evenly cooked, smooth, delicious pancakes - made to perfection.













#### Technical info

#### 90cm UltimateTaste 500 built-in gas hob with 3 burners

EHG9350BC

#### **Features**

#### EHG9351BC

#### Product dimensions (mm)

900 (W) x 130 (H) x 520 (D)

#### Cut-out dimensions (mm)

700-865 (W) x 405-480 (D)

### · StepFlame

**Features** 

- · FlameShield trivet
- · High power burner
- · Flame failure device
- · Flexi installation cut out
- · Semi-rapid burner
- · Cast iron pan supports
- · Tempered glass surface
- · Pancake setting
- · Burner Power: 5.2kW x 2 / 2.0kW x 1
- · Heat Efficiency: 61%



90cm UltimateTaste 700 built-in gas hob with 2 burners

EHG9251BC

#### Technical info

#### **Features**

#### Product dimensions (mm)

900 (W) x 130 (H) x 520 (D)

#### Cut-out dimensions (mm)

700-865 (W) x 405-480 (D)

- · StepFlame
- · FlameShield trivet
- · High power burner
- · Flame failure device
- · Flexi installation cut out
- · Cast iron pan supports
- · Tempered glass surface
- · Pancake setting
- · Burner Power: 5.2kW x 2
- · Heat Efficiency: 61%



#### 80cm UltimateTaste 700 built-in gas hob with 2 burners

#### Technical info

#### **Features**

#### Product dimensions (mm)

800 (W) x 130 (H) x 508 (D)

#### Cut-out dimensions (mm)

630-765 (W) x 350-465 (D)

#### · StepFlame

- · FlameShield trivet
- · High power burner
- · Flame failure device
- · Flexi installation cut out
- · Cast iron pan supports
- · Tempered glass surface
- · Pancake setting
- · Burner Power: 5.2kW x 2
- · Heat Efficiency: 61%

#### Product dimensions (mm)

Technical info

900 (W) x 130 (H) x 520 (D)

#### Cut-out dimensions (mm)

700-865 (W) x 405-480 (D)



80cm UltimateTaste 500 built-in gas hob with 2 burners

EHG8250BC

#### Technical info

### Product dimensions (mm)

800 (W) x 130 (H) x 508 (D)

#### Cut-out dimensions (mm)

630-765 (W) x 350-465 (D)

80cm UltimateTaste 500 built-in gas hob with 2 burners

EHG8241GE

Technical info

800 (W) x 130 (H) x 508 (D)

#### Cut-out dimensions (mm)

630-765 (W) x 350-465 (D)

### · FlameShield trivet

- · High power burner
- · Flame failure device
- · Flexi installation cut out
- · Semi-rapid burner
- · Cast iron pan supports
- · Tempered glass surface
- · One hand ignition
- · Burner Power: 5.2kW x 2 / 2.0kW x 1
- · Heat Efficiency: 61%

#### **Features**

- · FlameShield trivet
- · High power burner · Flame failure device
- · Flexi installation cut out
- · Cast iron pan supports
- · Tempered glass surface
- · One hand ignition
- · Burner Power: 5.2kW x 2
- · Heat Efficiency: 61%

#### **Features**

#### Product dimensions (mm)

#### · FlameShield trivet

- · High power burner · Flame failure device
- · Flexi installation cut out
- · Matt Enamel pan supports
- · Tempered glass surface
- · One hand ignition
- · Burner Power: 5.2kW x 2
- · Heat Efficiency: 61%





14

EHG8251BC





A premium

European-Engineered design gas hob that has unique square trivet, high heat efficiency and steady blue flame for efficient cooking ensuring delicious result everytime you cook.



#### Blue flame burns efficiently to lower energy cost.

The blue flame burns efficiency to turn up the flavours faster, whilst also keeping your energy costs down.

#### High power burner is ideal for stir-frying.

The high-power burner provides intense heat and a steady flame exactly when you need it most. This is perfect for stir-frying when a very high temperature is needed to lock in the texture and flavour of crunchy vegetables or fried rice.

#### Flame failure cuts off gas supply for your safety.

The flame failure safety device automatically cuts off the gas supply if the flame goes out during cooking. This means you can use your appliance at the lowest power without worrying about the flame extinguishing and leaking gas.

#### Flexi cut-out for easy kitchen installation.

Flexible bracket makes installation into existing counter cut-outs easy without additional modifications.

#### Semi-rapid burners for cooking with low heat.

Semi-rapid burners are ideal for dishes like soups and stews that require lower, more gentle temperatures to perfect. Select a low simmering heat to bring out the best textures and flavours.

### Cast iron supports keep pots and pans stable.

Sturdy cast iron supports ensure that your pots and pans are stable while cooking.













90cm UltimateTaste 300 built-in gas hob with 3 burners

EHG9331BC

#### Technical info

#### Product dimensions (mm)

900 (W) x 130 (H) x 520 (D)

#### Cut-out dimensions (mm)

700-865 (W) x 405-480 (D)



90cm UltimateTaste 300 built-in gas hob with 2 burners

EHG9231BC

Product dimensions (mm)

Technical info

900 (W) x 130 (H) x 520 (D)

#### Cut-out dimensions (mm)

700-865 (W) x 405-480 (D)



80cm UltimateTaste 300 built-in gas hob with 3 burners

### EHG8321BC

Product dimensions (mm) 800 (W) x 130 (H) x 508 (D)

Technical info

### Cut-out dimensions (mm)

630-765 (W) x 350-465 (D)

#### **Features**

- · Blue flame burners
- · High power burner
- · Flame failure device
- · Flexi installation cut out
- · Semi-rapid burner
- Cast iron pan supports
- · Tempered glass surface
- · One hand ignition
- $\cdot$  Burner Power: 5.0kW x 2 / 1.65kW x 1
- · Heat Efficiency: 56%

Features

- sions (mm)
- Blue flame burnersHigh power burner
- · Flame failure device
- · Flexi installation cut out
- Cast iron pan supportsTempered glass surface
- · One hand ignition
- · Burner Power: 5.0kW x 2
- · Heat Efficiency: 56%

Features

#### · Blue flame burners

- · High power burner
- · Flame failure device
- · Flexi installation cut out
- · Semi-rapid burner
- · Cast iron pan supports
- Tempered glass surface
- $\cdot$  One hand ignition
- · Burner Power: 5.0kW x 2 / 1.65kW x 1
- · Heat Efficiency: 56%





The stainless steel surface makes it easier to clean burnt-on grease and grime to speed up the cleaning process after cooking.



86cm UltimateTaste 300 built-in gas hob with 3 burners

#### Technical info

### Features

#### EHG933SA

### Product dimensions (mm)

860 (W) x 510 (D)

#### Cut-out dimensions (mm)

705 (W) x 405 (D)



- · Blue flame burners
- · High power burner
- · Surface stainless steel
- · Cast iron pan supports
- · Semi-rapid burner
- · Flame failure device
- · Burner Power: 5.0kW x 2 / 1.9kW x 1
- · Heat efficiency: 55%
- · One hand ignition





The flat tempered glass surface not only makes it easier to clean burnt-on grease and grime to speed up the cleaning process after cooking, but it is also very durable for added peace of mind.



78cm UltimateTaste 300 built-in gas hob with 2 burners

EHG7230BE

#### Te chnical info

#### Product dimensions (mm)

780 (W) x 460 (D)

#### Cut-out dimensions (mm)

732 (W) x 421 (D)

#### · Blue flame burners

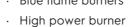
- · Matt enamel pan support
- · Tempered glass surface
- · Burner Power: 4.5kW x 2












- · Flame failure device
- · Wide knob rotary
- · Heat efficiency: 56%
- · One hand ignition





# Induction hobs

Induction hobs are easy to keep clean. The smooth ceramic surface can be quickly and effortlessly wiped clean, while spillages cannot burn because the area surrounding the pots stays cool. No need to guess which pot you can use - if a magnet sticks to the bottom of the pan, it works.

60cm UltimateTaste 300 built-in induction hob with 4 cooking zones

EHI6450BA

### Product dimensions (mm)

Technical info

# 610 (W) x 515 (D)

### Cut-out dimensions (mm) 560 (W) x 490 (D)

#### · 4 powerful induction zones with 3.1kW booster

· Front touch controls

**Features** 

- · Individual timers for each cooking
- · Auto Safety cut-off and child lock functions
- · Individual residual heat indicators
- · 9-level Power Setting
- · Black Ceran Glass
- · Cooking Zone Power: 2.3kW/ 1.8kW/ 1.4kW x 2
- Maximum Power Boost: 3.1kW
- · Total Connected Load: 7.4kW
- · Voltage: 220-240V
- · Frequency: 50-60Hz

70cm UltimateTaste 300 built-in induction hob with 2 cooking zones

**EHI7260BB** 

#### Technical info

### Product dimensions (mm)

700 (W) x 420 (D)

680 (W) x 400 (D)

#### **Features**

Cut-out dimensions (mm)

- · 2 induction zones with PowerBoost
- · Front touch controls
- · Individual timers for each cooking zone
- · Auto safety cut-off and child lock functions
- · Individual residual heat indicators
- Stop+Go functions
- · 14-level Power Setting
- · Black Ceran Glass
- · Cooking Zone Power: 1.2kW/ 2kW
- · Total Connected Load: 3.2kW
- · Voltage: 220-240V
- · Frequency: 50-60Hz

#### 30cm UltimateTaste 300 built-in induction hob with 2 cooking zones

### Technical info

300 (W) x 520 (D)

#### Cut-out dimensions (mm)

### **Features**

- · 2 powerful zones with 3.7kW booster for front zone
- · Precise heat setting with 14 power levels
- · Stop+Go function
- · Individual timer for each cooking
- · Auto safety cut-off and child lock
- · functions
- · 14-level Power Setting
- · Black Ceran Glass
- · Cooking Zone Power: 1.4kW/ 2.3kW
- · Total Connected Load: 3.7kW
- · Voltage: 220-240V
- · Frequency: 50-60Hz



#### EHI325CA



270 (W) x 490 (D)




# Ceramic hobs

The ceramic hob, also known look to induction hobs because of the ceramic glass surface. When the hob get heated, the cooking zones on the surface becomes extremely hot. There is no need to guess which pot you types of pots.

60cm UltimateTaste 300 built-in ceramic hob with 4 cooking zones

#### **EHEC65BS**



#### Technical info

Product dimensions (mm) 610 (W) x 515 (D)

Cut-out dimensions (mm) 560 (W) x 55 (H) x 490 (D)

#### **Features**

- · 4 rapid power zones (max. 2.2kW)

- · Auto safety cut-off function
- . Black Ceran Glass
- · Cooking Zone Power: 2.2kW/ 1.8kW/ 1.2kW x 2
- · Total Connected Load: 6.4kW
- . Voltage: 220-240V
- · Frequency: 50Hz

70cm UltimateTaste 300 built-in ceramic hob with 2 cooking zones

#### EHC7240BA



30cm UltimateTaste 300 built-in ceramic hob with 2 cooking zones

#### EHC325BA



#### Technical info

#### Product dimensions (mm)

700 (W) x 420 (D)

#### Cut-out dimensions (mm)

680 (W) x 55 (H) x 400 (D)

#### **Features**

- · 2 rapid power zones (max. 1.8kW)
- · Precise heat setting with 14 power levels
- . Front touch slide controls
- · Individual timers for each cooking
- · Residual heat indicators
- · Auto safety cut-off functions
- · Child lock functions
- · Stop+Go functions
- · 14-level Power Setting
- · Black Ceran Glass
- · Cooking Zone Power: 1.2kW/ 1.8kW
- · Total Connected Load: 3.0kW
- · Voltage: 220-240V
- · Frequency: 50-60Hz

#### **Features**

#### Product dimensions (mm)

Technical info

300 (W) x 52 (H) x 520 (D)

#### Cut-out dimensions (mm)

270 (W) x 52 (H) x 490 (D)

- · 2 rapid power zones for superior
- · performance
- · Precise heat setting with 9 power levels
- · Touch electronic control functions
- · Auto safety cut-off and child lock functions
- · 9-level Power Setting
- · Black Ceran Glass
- · Cooking Zone Power: 1.2kW / 1.8kW
- · Total Connected Load: 3.0kW
- · Voltage: 220-240V
- · Frequency: 50-60Hz

#### · Dual ring zone

- · 7 heat control power settings
- · Individual residual heat indicators



# **Portable** Induction Cooker

#### Touch control

Lets you easily control the cooker with 2 pre-set programmes.

#### Pot detection sensor

Switches off the cooker when there is no pot in place.

#### 180-minute timer

Allows for long simmering time when needed.

#### Child lock

Gives you added safety and protection.



Portable induction cooker

#### ETD42SKA



Portable induction cooker

#### ETD29PKB



#### Technical info

### Product dimensions (mm) 290 (W) x 42 (H) x 360 (D)

· Pot detection sensor

**Features** 

· 8 power levels

programmes · 180-minute timer

· Auto cut-off and child lock

· Easy-to-clean Ceran glass surface

· Touch control with 6 pre-set

- · Extra long 2m cable
- · Pot included

#### **Features**

### Product dimensions (mm)

Technical info

- · Easy-to-clean Ceran glass surface 280 (W) x 62 (H) x 358 (D) · 8 power levels

  - · Touch control with 2 pre-set programmes
  - · 180-minute timer
  - · Pot detection sensor
  - · Auto cut-off and child lock
  - · Extra long 2m cable
  - · Pot included





### Hoods

Take a breath of fresh air in style Big is beautiful when it comes to cooker hoods. Crafted with you and your needs in mind, our range of modern hoods are quiet, effective, and as dramatically bold or stylishly subtle as you want them to be.

From stunning centrepieces to discreetly functional models, the aesthetics of the Electrolux cooker hood range complement the other kitchen appliances - right down to the designer light detail found on some of the top models. Clever use of lighting forms a practical role in illuminating the hob as well as creating the perfect ambience for food preparation.

Take your pick. Which hood fits you best?

#### Island hoods

Designed to be suspended over a central cooking island, Island Hoods create a dynamic focal point in the kitchen.

#### Panel designer hoods

Designed to add sophistication and modernised style to your kitchen, Panel Designer Hoods combine smooth black glass with stainless steel for a luxurious look and feel.

#### Chimney hoods

Designed to provide a visual focus whilst offering various styles and widths to suit your kitchen, Chimney Hoods both perform well and please the eye.

#### Slimline hoods

With easy-to-reach front controls, Slimline Hoods fit underneath a wall cupboard neatly.





Designer hood

EFS928SA

Technical info

Product dimensions (mm)

900 (W) x (938 - 1,355) (H) x 395 (D)

**Features** 

· Premium sliding glass design

· Power Boost with 1,500m³/hr maximum airflow

· Clog-free dual filter system

· IQ Touch with 4 fan speed

· Delay AutoOff Timer

· Extraction operation mode

· Cleaning reminder - light indicator after 50 hours of accumulated cooking hours

· Stainless Steel with Black Glass Panel

· Fan Speeds: 4 speeds

· LED Lights

· Voltage: 220-240V

· Frequency: 50Hz

## **Premium** design, superior performance

Electrolux Panel Designer Hoods not only add beauty and elegance to your kitchen, they work wonders too. Packed with features to give you clean, fresh air even when you're cooking up a feast, your hood provides the dining, or entertaining.



#### **Power Boost**

Delivers a high airflow of 1,100m<sup>3</sup>/h to immediately refresh your kitchen and reduce clean-up time.





#### One Touch Elevation

Controls when the panel goes up and down with just one touch.



# The perfect atmosphere for the perfect meal

With its emphasis on stir-frying and steaming, Asian cooking releases a lot of vapour, grease, and odour in the air. Yet more and more modern Asian households are adopting a European open kitchen model. For this, you need a hood that clears the air with a combination of powerful air extraction and low noise. Electrolux hoods help keep grease, smoke, and moisture out of the air and away from your kitchen surfaces, walls, and soft furnishings.



### **Blue Touch Control**

The unique blue touch control is designed to allow you to easily customise all the settings needed for your cooking. It controls various aspects such as operation modes and fan speed, and even adjusts the amount of light needed to illuminate your cooking.



## **Efficient 5-layer Grease Filter**

The efficient 5-layer grease filter ensures cleaner air by absorbing and effectively filtering out the grease and fumes from your cooking.

#### Island hood

#### EFL925MAR



#### Technical info

#### Product dimensions (mm)

900 (W) x (531 - 1,066) (H) x 623 (D)



#### **Features**

- . Intensive 900m³/hr maximum airflow
- IQ Touch with 3 fan speed
- Multi-function grease filtration
- Dimming LED light
- Recirculation or Extraction operation mode
- Stainless Steel / Mirror Panel
- Carbon Filter included
- Air Outlet: 150mm
- Motor Power: 270W
- · Lamp Power: 4 x 1.5W
- · Total Connected Load: 276W
- · Voltage: 220-240V
- · Frequency: 50Hz



# Making life easier every day

Touch controls and intelligent appliances have fast become a common way of life. Smart buttons and indicators make life easier and decrease stress levels while doing chores.





### Steam Cleaning

A cleaning system with steam and hot water inside the fan system cleans the hood thoroughly.





#### Cleaning Alert

Automatiocally sends you an alert to let you know when it's time to activate the self-clean function.





#### **Power Boost**

Delivers a high airflow of 1,100m<sup>3</sup>/h to immediately refresh your kitchen and reduce clean-up time.





#### LED 3-level Light

Offers a better view of what you're cooking with a brighter, adjustable, and energy-saving LED light

#### 90cm UltimateTaste 500 chimney hood

#### EFC928SC



### Technical info

#### Product dimensions (mm)

895 (W) x (586 - 936) (H) x 506 (D)

- · Power Boost with 1,400m³/hr maximum airflow
- · IQ Touch control panel with 3 fan speed & power boost
- · Self-cleaning function
- · Cleaning reminder indicator
- · Stainless steel oil cup with window indicator
- · Delay AufoOff Timer
- · LED light
- · Extraction operation mode
- · Voltage: 220-240V
- · Frequency: 50Hz

#### Chimney hood

#### Technical info

#### **Features**

#### EFC929SA

### Product dimensions (mm)

900 (W) x (590 - 980) (H) x 505 (D)

- · Power Boost with 1,500m³/hr maximum airflow
- · IQ Touch with 3 fan speed
- · Delay AufoOff Timer
- · 3-level LED light
- · Nano coating fan blade & housing
- · Stainless steel rectifier panel
- · Child lock
- · Extraction operation mode
- · Fan Speeds: 3+1 Power Boost
- · Lamp Power: 2 x 1.5W
- · Voltage: 220-240V
- · Frequency: 50Hz

#### Chimney hood

#### Technical info

### Features

#### EFC926BAR

#### Product dimensions (mm)

895 (W) x (518 - 1,158) (H) x 500 (D)



- · Power Boost with 1,300m³/hr maximum airflow
- · IQ Touch with 4 fan speed
- · Delay AufoOff Timer
- · 3-level LED light
- · Recirculation or extraction operation mode
- · Voltage: 220-240V
- · Frequency: 50Hz
- · Carbon Filter included

#### Chimney hood

EFC935SAR

#### Technical info

#### Product dimensions (mm)

900 (W) x (495 - 1,060) (H) x 504 (D)



- · Powerful 1,100m³/hr maximum airflow
- · IQ Touch with 3 fan speed
- · 5-layer grease filtration
- · LED light
- · Recirculation or extraction operation mode
- · Voltage: 220-240V
- · Frequency: 50Hz
- · Carbon Filter included



#### Chimney extractor hood

EFC926SA

#### Technical info

Product dimensions (mm)

#### Features

- Power Boost with 1,400m³/hr maximum airflow
- Clog-free dual filter system
- IQ Touch with 4 fan speed
- Delay AutoOff Timer
- 3-level LED Light
- Extraction operation mode
- Voltage: 220-240V
- Frequency: 50Hz



#### Wider Fan Inlet

Frees your kitchen from strong smoke and odours with a wider and innovative fan housing design.



### High Air Pressure


Provides a quick and efficient exhaust system for smoke and odours.





### **Power Boost**

Delivers a high airflow of 1,100m<sup>3</sup>/h to immediately refresh your kitchen and reduce clean-up time.



#### **Dual Filter**

Guarantees 100% zero oil drops on your kitchen floor.





#### **IQ** Touch

Gives you easy and intuitive touch controls at your fingertips.





#### Technical info

#### Features

#### Technical info

#### Features

· 3 fan speed

#### EFC922GAK



Product dimensions (mm)

900 (W) x (592 - 865) (H) x 500 (D)

- · Black curved glass design for contemporary kitchens
- · Powerful 1,100m³/hr maximum airflow to get rid of fumes
- · Auto-Clean function reduces clean-up time
- · 3 fan speed push button control for different cooking styles
- · Extraction operation mode
- · Halogen Lamp 25W x 2
- · Voltage: 220-240V
- · Frequency: 50Hz

Product dimensions (mm)

898 (W) x 135 (H) x 500 (D)



· Halogen Lamp 25W x 2 · Total Connected Load: 170W

operation mode

· Air Outlet: 150mm

· Powerful 550m³/hr maximum airflow

· Multi-layer grease filtration

· Front recirculation or extraction

· Voltage: 220-240V

· Frequency: 50Hz

· Carbon filter included

Slimline hood

Slimline hood

EFT9516X ●

EFT9516K ●

#### Technical info

#### **Features**

#### **EFT6510X**

### Product dimensions (mm) 598 (W) x 160 (H) x 500 (D)

#### · 5-layer grease filtration

· 3 fan speed

· Front recirculation or extraction operation mode

· Powerful 520m³/hr maximum airflow

· Air Outlet: 150mm

· Halogen Lamp 40W x 2

· Total Connected Load: 240W

· Voltage: 220-240V

· Frequency: 50Hz

· Carbon filter included

#### Chimney hood

#### EFC925GAC



#### Technical info

#### Product dimensions (mm)

900 (W) x (590-860) (H) x 500 (D)



#### **Features**

- · Curved glass design for contemporary kitchens
- · Powerful 1,100m³/hr maximum airflow to get rid of fumes
- · Auto-Clean function reduces clean-up time
- · IQ Touch with 3 fan speed for different cooking styles
- · LED Light
- · Extraction operation mode
- · Voltage: 220-240V
- · Frequency: 50Hz

#### Chimney hood

#### EFC936GAR



#### Technical info

#### Product dimensions (mm)

900 (W) x (560-1,055) (H) x 504 (D)

- · Curved glass design
- · Powerful 1,100m³/hr maximum airflow to get rid of fumes
- · IQ Touch with 3 fan speed for different cooking styles
- · 5-layer grease filtration
- · LED Light
- · Recirculation or extraction mode
- · Voltage: 220-240V
- · Frequency: 50Hz
- · Carbon filter included





# **Built-in Ovens**

Whether you are a serial enterainer, a seasoned chef, or a novice cook, Electrolux offers you a choice of ovens that let you express your individual taste and cooking style, effortlessly.





### **Self-Cleaning -** Ovens that clean themselves

The only cleaning function that cleans all of the oven - top, sides, back, door, light, and oven base. Efficient and extremely safe to use with the oven being designed around the pyrolytic function, rather than the other way round.

- Removes the need to spend time cleaning your oven by hand
- More friendly to the environment with no need to use cleaning products on your oven



### InfiSpace™

Offers 25% extra space for flexible cooking.



#### UltraFan Plus

Keeps the cooking temperature consistent to cook food evenly on every shelf.



#### **Eco Roasting**

Optimises energy consumption during cooking.



#### **Self-Cleaning**

Automatically cleans all of the oven so you won't have to do it by hand.



#### CoolDoor Xtra

Offers heat-reflective inner and outer glass panes in the oven door to ensure the outer door temperature is cooler.

# A brand-new oven inspired by our professional expertise

Professional chefs combine steam with conventional cooking to get the best tastes out of their ingredients. Our CombiSteam ovens give you the same result without the effort.



Smooth and simple

A new design for the water filler tube, with a better fit and finish using a convenient push in/out knob

### CombiSteam Deluxe - How it works



#### VITAL STEAM 100% HUMIDITY

Low temperature - maximum 99°C Maximum retention of nutrients For delicate fish, "al dente" vegetables, rice/couscous, menu cooking.



INTERVAL STEAM PLUS 50% HUMIDITY, FAN OVEN

Temperature 50-130°C High retention of nutrients For quality reheating of leftovers and cooking convenience/ frozen food.



INTERVAL STEAM 25% HUMIDITY, FAN OVEN

Temperature 50-230°C High retention of nutrients For a tender inside with a crusty outside (meat, poultry, bread, cakes).



60cm UltimateTaste 900 built-in oven with 70L capacity

#### EOB8857AAX

#### Technical info

Product dimensions (mm) 594 (W) x 594 (H) x 567 (D)

**Cut-out dimensions (mm)** 560 (W) x 590 (H) x 550 (D)

- · Anti-fingerprint stainless steel
- 16 cooking programs plus 6 special heating functions
- 180 preset cooking programs
   VarioGuide
- 20 memory functions for frequent used oven settings
- White LCD display with touch controls
- · Steam cleaning function
- · 4-layer glass CoolDoor Xtra
- · Meat Probe
- · VelvetClosing® Door
- · Total input rating: 3,500W
- Voltage: 220-240V
- Frequency: 50-60Hz
- · 16 cooking functions:




# More space to create



Imagine being able to cook family-sized dishes with all the trimmings, or three courses at once in a single oven. It's now a reality, thanks to the InfiSpace™ oven range. open the door to discover the most flexible cooking space around.

60cm UltimateTaste 500 built-in oven with 72L capacity

#### EOC5400AOX





#### Technical info

#### Product dimensions (mm)

594 (W) x 594 (H) x 569 (D)

#### Cut-out dimensions (mm)

560 (W) x 600 (H) x 550 (D)

#### **Features**

- InfiSpace™
  - · Anti-fingerprint stainless steel
  - · Fully programmable timer
  - · True fan cooking
  - · Turbo grill for spit roast effect
  - · Moist fan baking
  - · Pyrolytic Cleaning
  - · 3-layer glass CoolDoor Xtra
  - · Total input rating: 3,480W
  - · Voltage: 220-240V
  - · Frequency: 50-60Hz
  - · 9 cooking functions:











# SteamBake for bakery-style bread at home.





Bringing a professional secret that home bakers can fully enjoy from day one



1. Pour 100ml in the cavity bottom before switching on the oven.



2. Select the True Fan Cooking/ PlusSteam function and adjust the temperature.



3. Press PlusSteam button to get steam and preheat the oven for 5 minutes.



4. The signal lamp on the PlusSteam button indicates that you have activated the steam function.



5. The right humidity is reached after 5 minutes of preheating. Time to add your fresh dough.

60cm UltimateTaste 500 built-in oven with 72L capacity

#### EOB3434BOX

#### Product dimensions (mm)

Technical info

594 (W) x 594 (H) x 569 (D)

#### Cut-out dimensions (mm)

560 (W) x 600 (H) x 550 (D)

### **Features**

#### InfiSpace™

- · Anti-fingerprint stainless steel
- · Fully programmable timer
- · Plus steam baking
- · UltraFan Plus
- · Aqua cleaning
- · 2-layer glass CoolDoor Xtra
- · Total input rating: 2,980W
- · Voltage: 220-240V
- · Frequency: 50-60Hz
- · 8 cooking functions:













60cm UltimateTaste 300 built-in oven with 72L capacity

#### EOB2400AOX

Product dimensions (mm)

594 (W) x 589 (H) x 568 (D)

Technical info

Cut-out dimensions (mm)

560 (W) x 600 (H) x 550 (D)

#### **Features**

- InfiSpace™
- · Anti-fingerprint stainless steel
- Electronic temperature control
- · Fully programmable timer
- · Fan-assisted heat circulation
- · Double layer glass door
- · Total input rating: 2,780W
- · 6 cooking functions:













60cm UltimateTaste 300 built-in oven with 53L capacity

#### EOB2100COX



#### Technical info

Product dimensions (mm)

594 (W) x 589 (H) x 561 (D)

Cut-out dimensions (mm)

560 (W) x 600 (H) x 550 (D)

#### **Features**

- · Mechanical control
- · Anti-fingerprint stainless steel
- · Fan-assisted heat circulation
- · Smooth enamel interior
- · Double layer glass door
- · Minute minder, no auto-off
- · Total input rating: 2,515W
- · Voltage: 220-240V
- · Frequency: 50-60Hz
- · 6 cooking functions:













# Compact Collection

#### Small is beautiful

Perfectly coordinated to create a compact 'wall' of appliances in various configurations. Now you can personalise your kitchen to suit your taste

60cm UltimateTaste 900 compact built-in oven with 43L capacity

#### EVY9747AAX

Product dimensions (mm)

Cut-out dimensions (mm) 560 (W) x 450 (H) x 550 (D)

#### Technical info

### Anti-fingerprint stainless steel

- 4 Steam and combination cooking mode
- 9 Automatic programmes (weight/food sensor)
- White LCD display with touch
- Steam cleaning function
- 4-layer glass CoolDoor Xtra
- Meat probe

- VelvetClosing door
- Total input rating: 3,400W
- 17 cooking functions:















#### Rapid Heat / Fast Heat Up

Heat comes from the element surrounding the fan and the top element. This preheats the oven 30% quicker making it ideal for cooking frozen precooked food.



#### Fan Bake

Heat comes from two elements - top and bottom. Set at 20°C - 40°C lower than conventional heat, the fan circulates the hot air around the oven cavity to allow you to bake up to 2 levels at the same time.



#### Moist Fan Baking

Saves energy when you bake and cook dry goods. Also good for baking on one shelf position.



#### **UltraFan®**

Heat comes from the element surrounding the fan for faster heat-up and shorter cooking times at lower temperatures. Evenly circulates the hot air around the oven cavity for even cooking results. Ideal for baking or cooking on up to 3 levels.



For drying sliced fruit (e.g. apples, plums, peaches) and vegetables (e.g. zucchini, mushrooms).



Heat comes from the bottom elements and is spread evenly around the oven by the fan. Ensures a nice crispy base with succulent, melting toppings.



#### **Convectional Heat**

Heat comes from two elements - top and bottom. Bake and roast on one level. Suitable for cakes, muffins, pizzas, roasts and delicate egg dishes.



Heating comes from the top element - ideal for broiling.



#### **Bottom Heat**

Heat comes from the bottom element. Ideal for crispy pastries or pizza bases, re-heating food and warming plates (if used at low temperature). Uses the lower shelf.

#### Preservina

For making vegetable preserves (e.g. pickles).



Heat comes from the top grill element which directs radiant heat onto the food. Used for grilling food such as steak, chops, sausages and fish. May also be used for toasting.



Heat comes from 2 powerful top grill elements which direct radiant heat onto the food. Used for grilling large quantities of food and cooks faster than the normal grill.



Heat comes from 2 powerful top grill elements which direct radiant heat onto the food. Used for grilling large quantities of food and cooks faster than the normal grill.



#### Au Gratin

For preparing dishes like lasagna or potato gratin. Also used to brown.

#### Turbo Grill

Heat comes from two powerful top grill elements and is spread evenly around the oven by the fan, allowing for faster and more precise cooking results. Used for roasting larger joints of meat or poultry on one level. Suitable for browning.



#### Eco Roasting

Optimises energy consumption during cooking. It is necessary to set the cooking time first. To get more information about the recommended settings, refer to the cooking tables with the equivalent heating function.



#### Slow Cooking

Uses low temperature air to gently cook food. Ideal for casseroles and joints.



#### Keep Warm

Keeps food warm by maintaining the temperature at 80°C to prevent food from becoming dry.



Allows you to have a clear look inside the oven whenever needed.



#### Frozen Food

To make your convenience food like e.g. French Fries, Wedges, spring rolls crispy.



To optimize the energy consumption during cooking. It is necessary to set the cooking time first. To get more information about the recommended settings, refer to the cooking tables with the equivalent oven function.



#### Full Steam

For steaming fruits, vegetables, fish, potatoes, rice, pasta or special side-dishes.

### Dough Proving

For raising the yeast/dough before baking.



#### Half Steam + Heat

For dishes with a high moisture content and for poaching fish, custard royale and terrines.



#### **Quarter Steam + Heat**

To bake bread, roast large pieces of meat or to warm up chilled and frozen meals.



#### Steam Reheat

To reheat your already cooked food directly.



#### **Bread Baking**

For baking bread.



To prepare very tender and juicy roasts.



#### Defrost


To defrost food (vegetables and fruits)

<sup>\*</sup> Oven functions vary from model to model



# **Microwave Ovens**

Whip up a variety of your favourite meals in no time.



# Electrolux **iMPRESSO**Built-in Microwave Oven

The Electrolux **iMPRESSO**Built-In Microwave Oven is perfect for integrated kitchens, adding both style and function for quick and healthy meals on-the-go.



#### **Auto-Cook Programmes**

The Auto-Cook settings lets you whip up delicious dishes with just the touch of a button. Choose from a range of settings - defrosting, heating, cooking, grilling, and much more.



60cm UltimateTaste 900 compact built-in oven with 43L capacity

#### EVY7800AAX

#### Technical info

Product dimensions (mm) 594 (W) x 455 (H) x 567 (D)

**Cut-out dimensions (mm)** 560 (W) x 450 (H) x 550 (D)

#### **Features**

- Digital control type
- · Stainless steel cavity with turnable
- · Anit-fingerprint stainless steel
- · 1,000W microwave with 5 power levels
- . 9 Automatic programme recipes (weight load sensor)
- · 4-layer Glass CoolDoor Xtra
- · Child lock
- Cooking functions: Microwave, Grill,
   Convection, Microwave + Grill and
   Microwave + Convection
  - MWO: 1000W
  - Max Grill: 1900W
  - Convection: 1650W
  - MWO+Grill/ Convection: 3000W
- · 10 cooking functions:



8 special programmes:
 Bread baking, Au Gratin, Dough
 proving, Plate warming, Preservating,
 Drying, Keep warm, Defrost



60cm UltimateTaste 500 built-in grill microwave oven with 25L capacity

#### EMS2540X



60cm UltimateTaste 500 built-in grill microwave oven with 20L capacity

#### EMS2085X



#### Technical info

Product dimensions (mm) 595 (W) x 388 (H) x 374 (D)

Cut-out dimensions (mm) 560+8 (W) x 380+2 (H) x 500 (D)

#### **Features**

- · 2-in-1 microwave with grill
- digital display
- · Defrost by weight/ time
- · Powerful 1000W grill and 900W microwave with 5 power levels
- · Convenient Quick Start button
- · 8 Automatic Programmes
- · Child lock
- · Cooking functions: microwave, grill,

#### Technical info

#### Product dimensions (mm)

596 (W) x 389 (H) x 355 (D) [with trimkit]

#### Cut-out dimensions (mm)

560+8 (W) x 380+2 (H) x 340 (D)

#### **Features**

- · 2-in-1 microwave with grill
- · Electronic rotary control with digital display
- · Defrost by weight/ time
- · Powerful 1000W grill and 800W microwave with 5 power levels
- · Convenient Quick Start button
- · 8 Automatic Programmes
- · Child Lock
- · Cooking Functions: microwave, grill, microwave + grill

#### 30L freestanding 4-in-1 microwave oven

#### EMS3087X

#### Product dimensions (mm)

Technical info

539 (W) x 300 (H) x 438 (D)



#### 23L freestanding grill microwave oven

#### EMG23K38GB

· Electronic rotary control with

- microwave + grill

#### Technical info microwave oven

#### EMM20K18GWI

20L freestanding

Technical info

Product dimensions (mm)

498 (W) x 299 (H) x 362 (D)

#### Product dimensions (mm)

- · 4-in-1 microwave with grill
- · IQ Touch

**Features** 

- · Microwave with 5 power levels
- · Convenient Quick Start button
- · Defrost function
- · 14 automatic programmes
- · 5 steam programmes with accessory
- · Fully programmable multi-stage cooking with timer
- Child Lock
- · Stainless steel front trim
- · 5 cooking functions: microwave, grill, convection, steam with accessory and combination cooking
- · Microwave power: 900W

#### **Features**

#### · 2-in-1 microwave with grill

- · Powerful 1000W grill and 800W microwave with 5 power levels
- · Defrost function
- · Convenient auto-off cooking timer control
- · Easy clean cavity
- · 27cm large turntable
- · 3 cooking functions
- · Microwave power: 800W
- · Grill power: 1000W

#### **Features**

451 (W) x 258 (H) x 331 (D)



- · 800W microwave with 5 power levels
- · With minute minder & auto-off
- · With glass turntable 255mm
- · 27cm large turntable · 3 cooking functions
- · Microwave power: 800W
- · Voltage: 220-240V



# Free-standing cooker

#### Create a feast

Preparing to wow a large crowd? The generous internal capacity ensures that there's more than enough to satisfy your guests



#### **Spacious Layout**

Allows you to cook multiple dishes simultaneously.



#### **Powerful Burner**

Gives you maximum heat quickly and efficiently, especially for fast wok-frying.



#### **Soft Closing Lid**

free-standing cooker.

When it comes to entertaining, you need a bit more room to move. The 90cm oven is equipped to handle the extra demands. You can even roast a whole turkey to perfection in this cooker.



#### **Precision Heat Control**

Makes for delicious, perfectly-cooked dishes every time.



#### 3-layer Glass Cool Door

Keeps in the heat when cooking while being cool to the touch on the outside.



#### XXL Oven

Extra large 130L oven with double fan assist for even heat distribution



90cm UltimateTaste 700 free-standing cooker with gas hob and 130L electric oven

#### EKM9689X

#### Technical info

### Product dimensions (mm)

900 (W) x 860 (H) x 600 (D)


- 5 burners with wok pan support
- · Cast iron pan support
- · Safety flame device
- · Turbo grilling
- · Minute minder
- · Fan-assisted heat circulation
- · Anti-tilt
- · 3-layer glass cool door
- · With turnspit
- · Burner power: 4.5kW/ 3.0kW/ 2.0kW x 2/ 1.0kW
- · 130-litre oven capacity
- · Voltage:220-240V
- · Frequency: 50-60 Hz
- · Total connected load: 3000W
- · Number of oven fan: 2
- · Power cable length: 1.5m
- · 7 cooking functions:











# Dishwasher

#### No tea towels needed

Our intuitive AirDry technology automatically opens the door 10cm towards the end of the cyclewhich ensures natural drying without wasting energy. So the dishes are ready when you are.

#### Room for creativity

Don't be afraid to give your culinary ambitions free rein.
Our dishwashers are designed to take large, odd shaped items like pots and pans and the intuitive FlexiSpray arm ensures water reaches all parts of the tub, so they come out sparkling.

#### The right wash. Every time

no matter how dirty your dishes, your dishwasher has the appropriate cycle to make them sparkle again. A Quick 30 is ideal for a load of just-used plates and pans.



60cm freestanding dishwasher with 13 place settings

#### ESF5512LOX

#### Product dimensions (mm)

Technical info

600 (W) x 850 (H) x 625 (D)

#### Features

- · 13 Place settings
- 6 programmes with 4 temperature setting
- · Stainless steel
- · AutoFlex programme
- · AirDry technology
- · Delay start option from 1-24 hours
- · Water consumption: 11 litres
- · Power consumption: 1.04kWh/cycle
- · Flood & Leak Protection
- Noise level: 47dB(A)
- · Total rated power: 1950W
- · Voltage: 220-240V
- · Frequency: 50Hz
- · Energy Efficiency: A+

60cm freestanding dishwasher with 13 place settings

#### ESF5206LOW



#### Technical info

Product dimensions (mm)

600 (W) x 850 (H) x 625 (D)

#### Features

- · 13 place settings
- 5 programmes with 4 temperature settings
- · White
- · AirDry technology
- Control panel with delay 3 hours start option
- · Water consumption: 11 litres
- Power consumption: 1.039kWh/ cycle
- · Flood & Leak Protetion
- · Noise level: 49dB(A)
- · Total rated power: 1950W
- · Voltage: 220-240V
- · Frequency: 50Hz
- · Energy Efficiency: A+

55cm window compact dishwasher with 8 place settings

#### ESF6010BW



#### Technical info

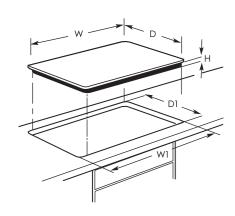
#### Product dimensions (mm)

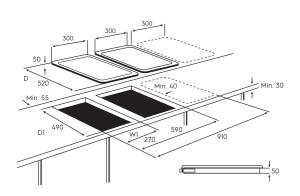
550 (W) x 604 (H) x 523 (D)

- · 8 place settings
- · White
- · 6 wash programmes
- · Water consumption: 8 litres
- · Power consumption: 0.82kWh/cycle
- · Cutlery shelf
- · Residual heat drying
- · Total rated power: 1480W
- · Voltage: 220-240V
- · Frequency: 50Hz

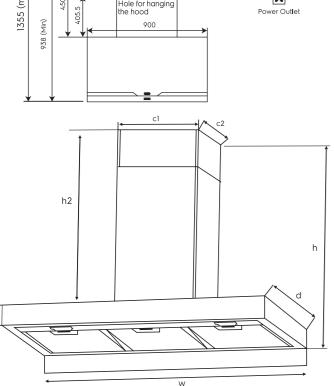


### Installation Dimensions





To fix bracket for hanging the exhaust cover



### built-in gas hobs

(in mm)	w	wl	h	d	dl
EHG8238BC	800	700-745	130	508	400-445
EHG9351BC	900	700-865	130	520	405-480
EHG9251BC	900	700-865	130	520	405-480
EHG8251BC	800	600-765	130	508	350-465
EHG9350BC	900	700-865	130	520	405-480
EHG8250BC	800	600-765	130	508	350-465
EHG8241GE	800	600-765	130	508	350-465
EHG9331BC	900	700-865	130	520	405-480
EHG9231BC	900	700-865	130	520	405-480
EHG8321BC	800	600-765	130	508	350-465
EHG933SA	860	705	105	510	405
EHG7230BE	780	732	70	460	421

### built-in electric hobs

(in mm)	w	wl	d	dl
EHI6450BA	610	560	515	490
EHI7260BB	700	680	420	400
EHEC65BS	610	560	515	490
EHC7240BA	700	680	420	400

### built-in domino electric hobs

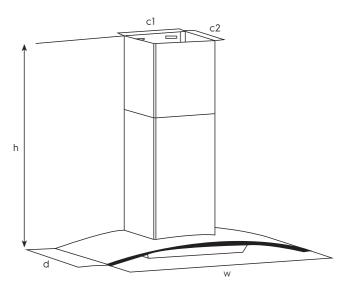
(in mm)	w	wl	d	dl
EHI325CA	300	270	520	490
EHC325BA	300	270	520	490

### designer hood

(in mm)	w	h	d	
EFS928SA	900	938-1,355	395	

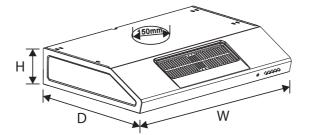
### island & boxline hoods

(in mm)	w	h	h1	d	c1	c2
EFL925MAR	900	531-1,066	56	623	310	380
EFC928SC	895	586-936	80	506	391	308
EFC929SA	900	590-961	98	505	395	325
EFC926BAR	895	518-1,158	38	500	400	320
EFC935SAR	900	565-1,080	70	504	275	275
EFC926SA	900	612-1,092	38	500	400	320



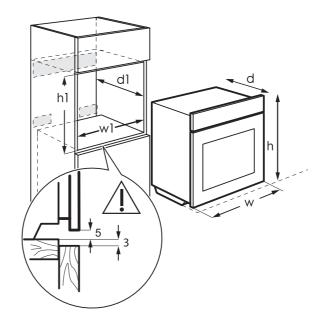
### glass hoods

(in mm)	w	h	d	cl	c2
EFC922GAK	900	592-865	500	360	317
EFC925GAC	900	590-860	500	358	286
EFC936GAR	900	560-1055	500	275	275



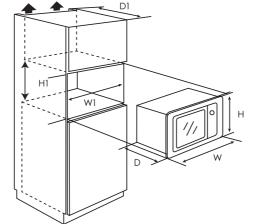
### slimline hoods

(in mm)	w	h	d	
EFT9516X / EFT9516K	898	135	500	
EFT6510X	598	160	500	



### built-in ovens

(in mm)	w	wl	h	h1	d	dl
EOB8857AAX	594	560	594	590	567	550
EOC5400AOX	594	560	594	600	569	550
EOB3434BOX	594	560	594	600	569	550
EOB2400AOX	594	560	589	600	568	550
EOB2100COX	594	560	589	600	561	550
EVY9747AAX	595	560	445	450	568	550



### built-in microwave ovens

w	wl	h	h1	d	dl
594	560	445	450	567	550
595	560	388	380	374	500
596	560	389	380	355	340
	594 595	594 560 595 560	594     560     445       595     560     388	594         560         445         450           595         560         388         380	594         560         445         450         567           595         560         388         380         374